

Maximising Commercial Income

Tuesday 14th November 2023



English Heritage - Who are we?





Whitby Abbey, North Yorkshire



Dover Castle, Kent





Lindisfarne Priory, Lindisfarne



How do we generate income?





400 Sites / 120 Paid Entry 10m Visitors



20 Holiday Cottages £1m income



£35m Commercial Income



150 Rental Properties £1.5m Income



104 Shops £17m income



Hire, Filming & Licensing £1.5m Income



32 Cafes £14m income



2600 Event Days

4 Pillars



Retail

Retail Proposition

7 Concepts

Flagship
Regional Flagship
Essentials (Visitor or Tasting)
Lifestyle (Artisan or Garden)
Pre-Owned (Vintage or Upcycled)
Temporary (Pop Ups)
Ecommerce

4 Formats

Single Format
Hybrid
Counter Top
Digital

















Licensing & Wholesale




































ENGLISH HERITAGE by DESIGNERS GUILD

English Heritage fabrics and wallpapers are exclusively produced and distributed by Designers Guild. Inspired by the extensive archive of historic wallpapers held by English Heritage, this collaboration infuses contemporary textile and wallpaper collections with England's strong design heritage.

The collections have been created using traditional techniques as well as embracing digital printing to capture the fullest of detail held within the designs. Purchasing these collections helps English Heritage keep the story of England alive for future generations.



Food& Beverage

Food & Beverage Proposition

5 Concepts


Flagship
Heritage (Gardens, Parkland & Coastal)
Family Play (Days Out)
Casual (Days Out)
Quick Kitchen (Pitstop Fuel Up)

4 Formats


Single Format Hybrid Hatch Mobile/Van







Holiday Cottages & Rentals











How do we fund this?

Funding - Airbnb Example







News Opinion Sport Culture Lifestyle




Travel

Airbnb donates £1.25m to English Heritage to 'boost heritage tourism'

BLOG, ADVERTISING, TRENDING

Vodafone's Spectacular OOH Wrap at Marble Arch: A Landmark Moment









KING & MCGAW 1982

Rentals – Sales / Leading Experts



Whest Park is near the centre of the Bedfordshine village of Silsoe, which is 10 minutes from junction 12 of the M1.

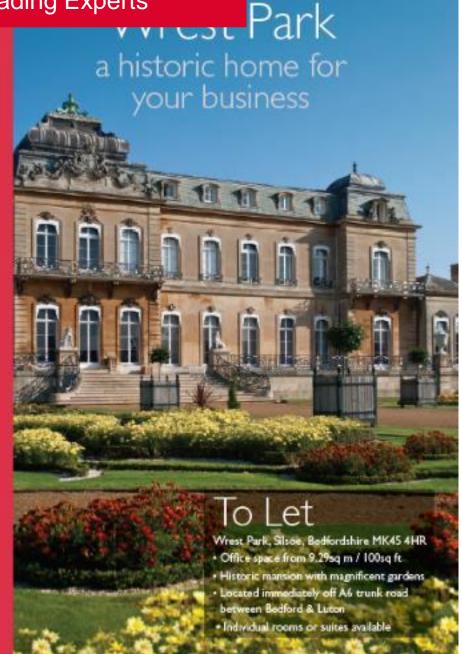
From junction 12 take the A 5120 towards Westoning, as you go through the village there is a fork junction, take the right turn towards Greenfield. (There is a pub called 'The Bell' on the junction).

Continue through Greenfield and Ritton, as you leave the village there is a right hand turn signposted to Sisce - turn right.

After 800yds take the first left turn and follow this road into Silsoe - at the angled T-junction turn right.

At the second T-junction turn right again.

Turn left just before the church (on your left) - this is the drive to Whest Park.



Savills

Zoopla Smarter about property



What's next?







Rental Lease: Whitby Distillery





Licensing: Ice Cream Range from Archive Recipes







450

Holliday Cottage Compliments Received Annually

150

Rental Properties, Land & Offices

£35m

Commercial Income & Growing

1500

Holiday Cottage Stays Annually

1.5m

Hot Drinks Sold Annually

250k

Magnets Sold Annually

£1.3m

Guidebook Sales Annually

